


#### **Pocket Door Mortise Locks - Classic**

Keyed - (2103) Passage - (2104) Privacy - (2105) Dummy - (2106)

- Fits standard door thickness 13/8" to 13/4" ( Must Specify Door Thickness)
- Plates are ½16" Thick

31/8"





# Strike Plate (for privacy only) 1<sup>1</sup>/16" 2<sup>9</sup>/16"

2" Screw-to-Screw <sup>1</sup>/<sub>16</sub>" Thick

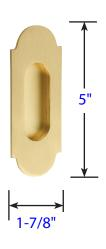
## Passage Function (2101)

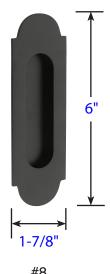
- Fits door thickness 13/8" to 13/4"
- · Standard rectangular door prep 2 5/8" x 13/4"

## **Privacy Function** (2102)

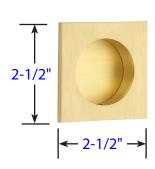
- Fits door thickness 13/8" to 13/4"
- · Standard rectangular door prep 2 5/8" x 13/4"
- · Complete with strikeplate











#8 Flush Pull (2205)

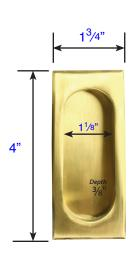
#8 Flush Pull (2206)

Round Flush Pull (2211)

Square Flush Pull (2213)



Edge Pull with Screws (2221)



Rectangular Flush Pull (2201)

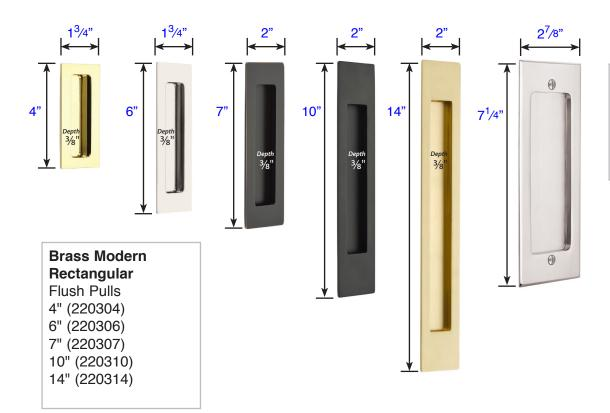


Classic Rectangular Flush Pull (2216)

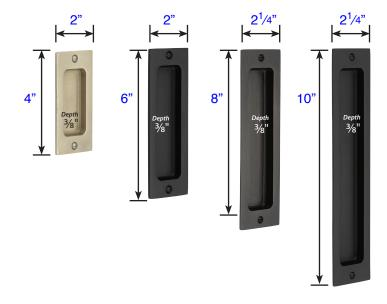


Narrow Oval Flush Pull (2212)





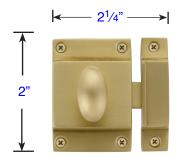
**Brass** Modern Rectangular Flush Pulls 2%" x 7¼" (2215)



Sandcast **Bronze Rustic Modern** Rectangular Flush Pulls 4" (220404) 6" (220406) 8" (220408) 10" (220410)

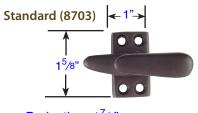


## **Cabinet Latch**

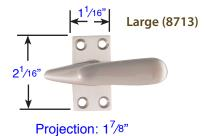


Cabinet Latch (2270)

#### **Solid Brass Casement Latches**




Projection: 17/8"

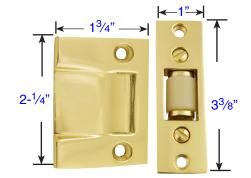




## **Door Catch**



Ball Catch with Strike & Screws (8802)

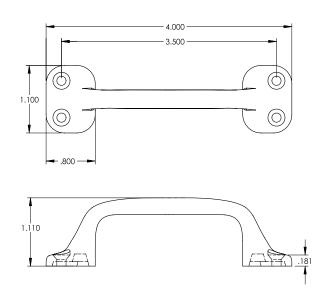


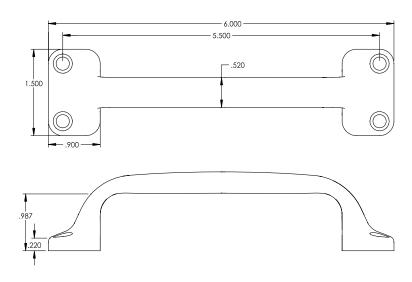
Roller Catch with Strike & Screws (8801)



## **Window Utility Pulls**

Description	Product Code
4" Window, Utility Pulls	2244
6" Window, Utility Pulls	2246

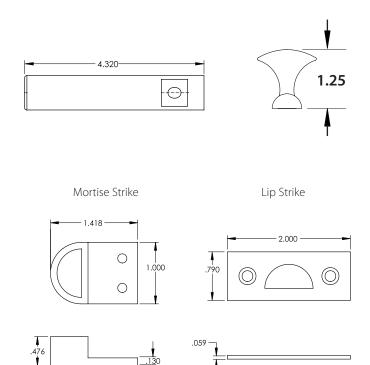






#### 4" Dutch Door Bolts

Description	Product Code
4" Dutch Door Bolt	8516



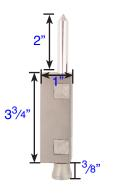
> Supplied with 2 Types of Strike Plates with Screws. Strikes & Screws are NOT sold separately.

## Patio Door Bolts, Keyed

Description	Product Code
Silver	206011
Bronze	206012
White	206016
Black	206017

#### Patio Door Bolts, Non-Keyed

Tutto Door Doite, Itom Heyeu	
Description	Product Code
Silver Bronze White	206511 206512 206516



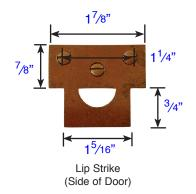


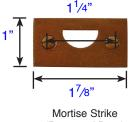


## **Solid Brass Surface Bolts**

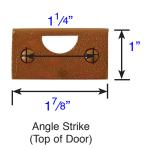
Description	Product Code
6" Surface Bolt	8511
8" Surface Bolt	8515
12" Surface Bolt	8512
18" Surface Bolt	8513
24" Surface Bolt	8514

## **Surface Bolts Strike Plates**





(Bottom of Door)

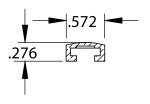


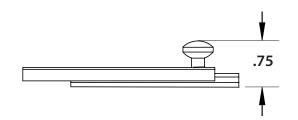


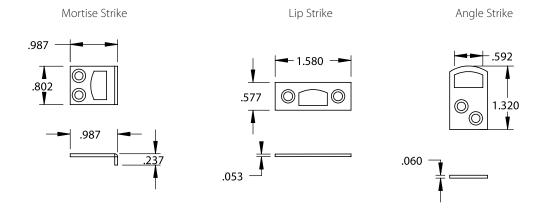
#### **Concealed Screw Surface Bolts**

Description	Product Code
4" Concealed Screw Surface Bolt	8527
6" Concealed Screw Surface Bolt	8528
8" Concealed Screw Surface Bolt	8529
12" Concealed Screw Surface Bolt	8530





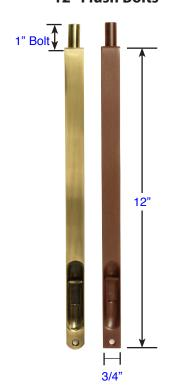


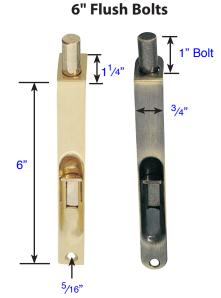


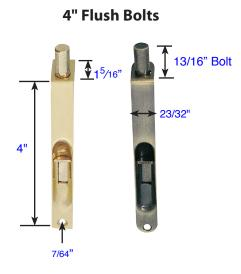
> Supplied with 3 Types of Strike Plates with Screws. Strikes & Screws are NOT sold separately.

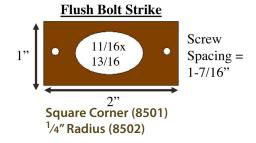


### 12" Flush Bolts







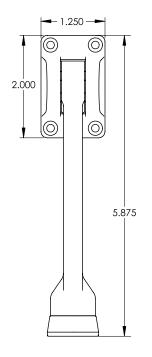


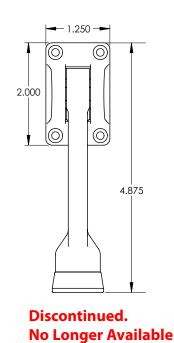




#### Kickdown Door Holders with Screws

Description	Product Code
5" Kickdown Door Holder	2264
5" Kickdown Door Holder	2265

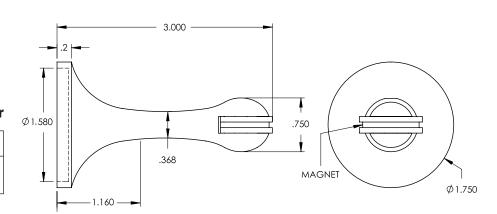






## 3" Magnetic Door Stop & Holder

Product Code	
2256	





## **Door Stops** with Screws

Description	Product Code
Half Dome	2251
Goose Style	2253

Half Dome Door Stop (2251)



1" Projection (tall) 1<sup>13</sup>/<sub>16</sub>" Base Diameter

Goose Style Door Stop (2253)



## **Door Stops**

Description	Product Code
3"	2232
4"	2231



## **Hinge Pivot Stop**

Description	Product Code
Hinge Pivot Stop	2241
Extended Button Tip (Used on Solid Brass Hinges)	2242





## DOOR ACCESSORIES | DOOR & FLOOR BUMPERS Technical Specifications



## **Cylinder Floor Bumpers** with Screws

Description	Product Code
1½" Cylinder	2257
2" Cylinder	2258





## **Cylinder Floor Bumpers** with Dome Cap with Screws

Description	Product Code
1½" Cylinder	2259
2" Cylinder	2260



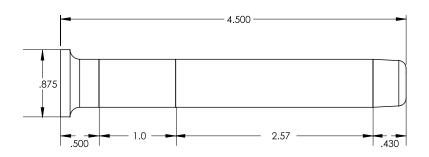




## **Extendable Baseboard Door Bumper**

Product Code	
2233	

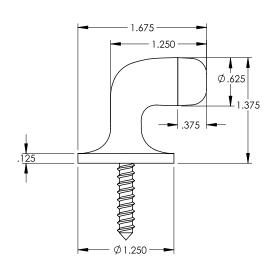
>> Includes 3", 1", and 1/2" base with 2" screw





## Floor Door Bumper

Product Code
2254

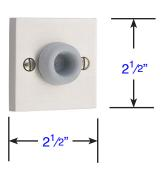




Brass Wall Bumper with #8 Rosette (2255)



Brass Wall Bumper with Square Rosette (2255)



Brass Wall Bumper with Regular Rosette (2255)



Sandcast Bronze Wall Bumper with #2 Rosette (2255)




• Same dimensions for rosettes & doorbell buttons

## MAIL SLOT, KNOCKERS & DOOR VIEWER Technical Specifications



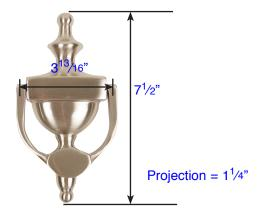
#### **Solid Brass Mail Slot**

#### Solid Brass Mail Slot (2280)



#### **Door Knockers**

## Solid Brass Door Knocker Urn Style (2620)



Note: We recommend that US3 finish be selected for those who intend to have the door knocker engraved. Emtek does not offer engraving services at this time

## Bronze Door Knocker with 4" Ring Pull (86060)



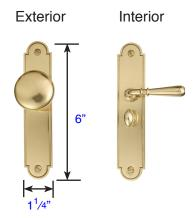
#### **Solid Brass Door Viewer**

## Solid Brass Door Viewer (2610)

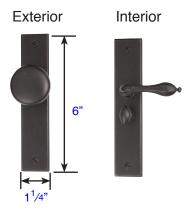


• Fits standard door thickness 13/8" to 2" ( not available for thicker door)





**Arch Style** Brass (2290) Bronze (2290)



**Rectangular Style** Brass (2291) Bronze (2291)

**Exterior & Interior** Clearance: 3/4" Projection: 1<sup>5</sup>/8" Lever Length: 2<sup>5</sup>/8" Knob Diameter: 1<sup>11</sup>/16"

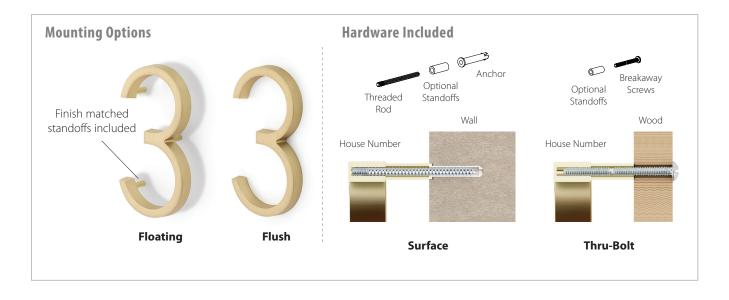
Door Thickness Specifications: 1"-13/4"

DIMENSIONS ARE IN INCHES

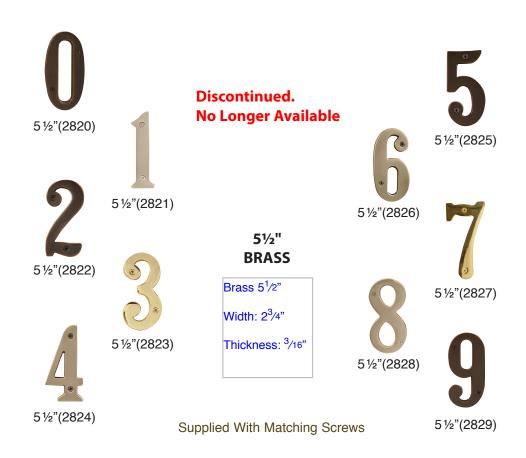
.....

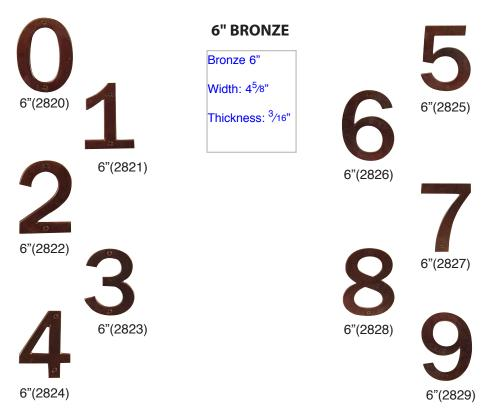










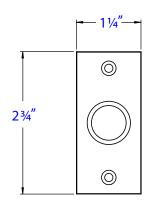


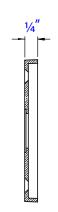


## Discontinued. No Longer Available

Supplied With Matching Screws & Lighted Button



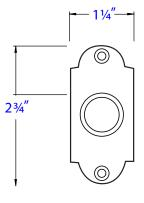




Screw to Screw: 21/10" Small Rectangular Style (2464)

## Discontinued. No Longer Available







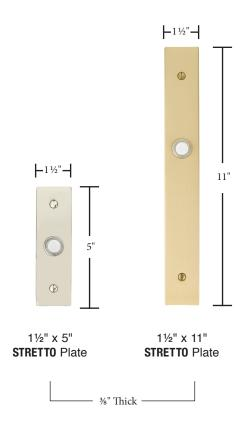
Screw to Screw: 21/4" Small #1 Style (2461)

#### \*Note:

These are the dimensions for these two styles only. All other doorbell button rosettes are the same dimensions as the passage/privacy rosettes.



## Supplied With Matching Screws & Lighted Button



#### \*Note:

These are the dimensions for these two styles only. All other doorbell button rosettes are the same dimensions as the passage/privacy rosettes.