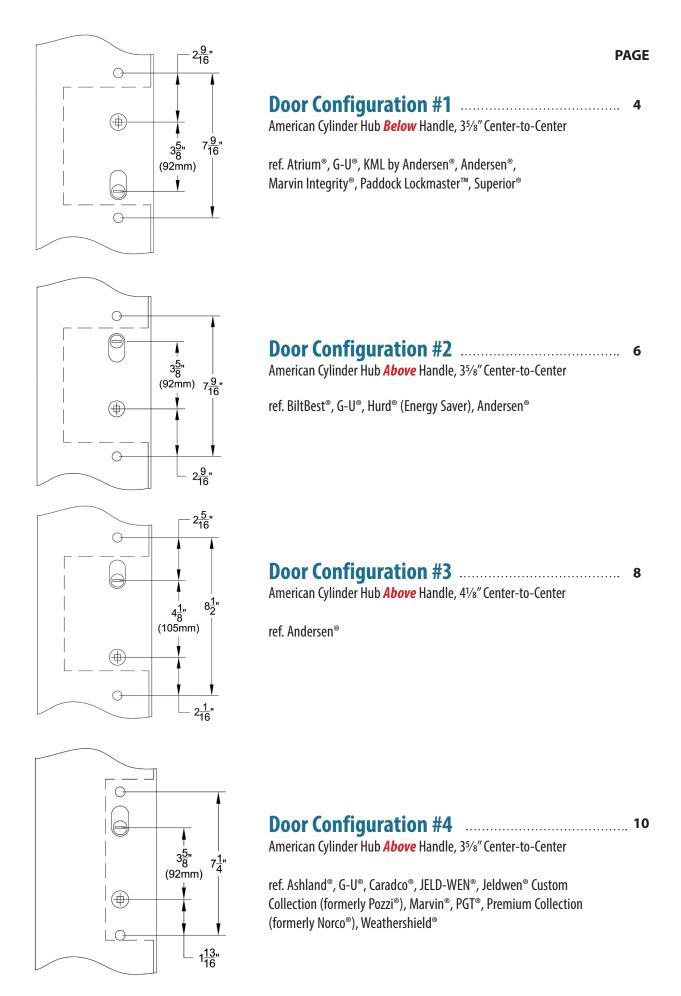
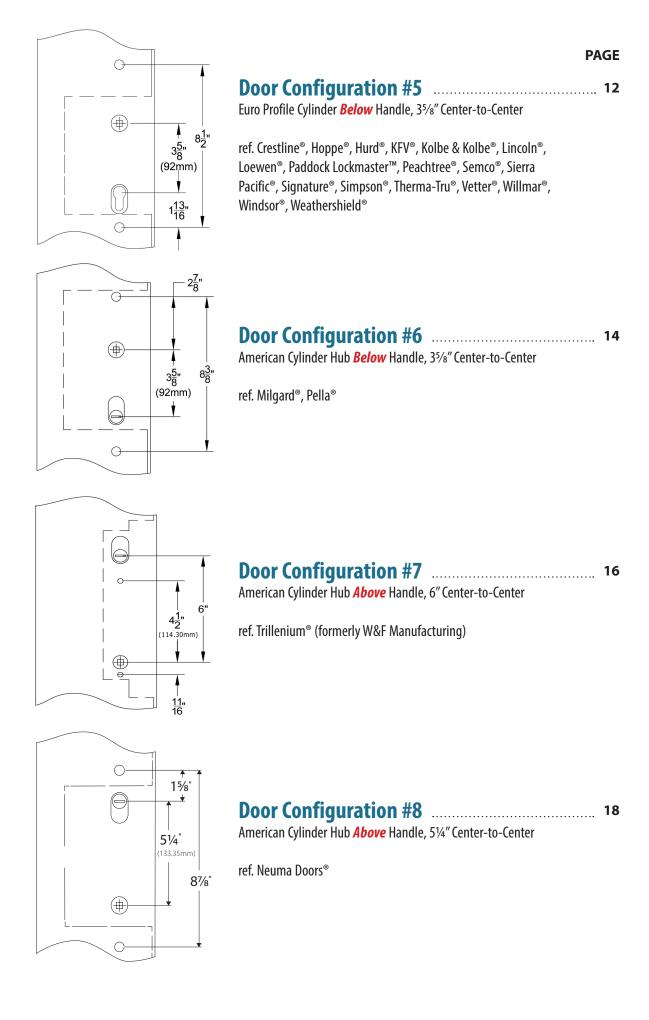
# EMTEK MULTI POINT LOCK TRIM FOR SWING PATIO DOORS




Door Manufacturers listed under each configuration are for reference only and are subject to change. Some retro fitting may be necessary. Please carefully measure and identify your hardware using the diagrams and steps listed on page 2 and 3.

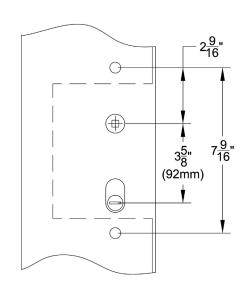
G-U® is a registered trademark of G-U Hardware, Inc. Paddock™ is a registered trademark of Yale® UK. Pella® is a registered trademark of Pella Corporation. Sierra Pacific Windows® is a registered trademark of Sierra Pacific Industries. Superior® is a registered trademark of Superior Engineered Products Corporation. Willmar® is a registered trademark of JELD-WEN of Canada Ltd. Andersen® is a registered trademark of Andersen Corporation. Trillenium® is a registered trademark of Endura Products, Inc. Eagle® is a registered trademark of Eagle Window and Door, Inc, BiltBest® is a registered trademark of BiltBest Windows and Patio Doors. Ashland® is a registered trademark of Ashland Products, Inc. Caradco®, JELD-WEN, Norco® and Pozzi® are registered trademarks of JELD-WEN Inc., Oregon, USA. Integrity® and Marvin® are registered trademarks of Marvin Windows and Doors. Milgard® is a registered trademark of Milgard Windows, Inc. Therma-Tru® is a registered trademark of Therma-Tru Doors®. HOPPE® is a registered trademark of HOPPE North America, Inc. Hurd® is a registered trademark of Hurd Millwork Company. Kolbe & Kolbe® is a registered trademark of Kolbe & Kolbe Millwork Company, Inc. Lincoln® is a registered trademark of Lincoln Wood Products, Inc. Loewen® is a registered trademark of Loewen Windows. PGT® is a registered trademark of PGT Industries. Peachtree® and Vetter® are registered trademark of The Peachtree Companies, Inc. Semco® is a registered trademark of Semling-Menke Co. Inc. Weathershield® is a registered trademark of Weathershield Mfg. Inc. KML by Andersen® is a registered trademark of KML by Andersen. Atrium® is a registered trademark of Atrium. KFV® is a registered trademark of KFV. Simpson® is a registered trademark of Simpson. Signature® is a registered trademark of Signature. Crestline® is a registered trademark of Crestline. Windsor® is a registered trademark of Windsor. With the exception of Paddock™, none of the aforementioned companies are affiliated with Emtek Products, Inc.





# Door Configuration # 1 American Cylinder Below Handle 3 %" Center-to-Center





#### Keyed Plates with American Cylinder Includes non-keyed thumbturn inside

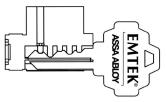
#### Extended Door Thickness: Over 2" to 23/4" Standard Door Thickness: from 15%" to 2" **Standard Components: Extended Components:** • Single Cylinder Tailpiece • Long Single Cylinder Tailpiece • 3 ¾" Steel Spindle • 4 1/2" Steel Spindle • 2" Rosette Screws • 2 1/2" Rosette Screws • 1 1/2" Rosette Screws for 1 5%" thick door • 2" Rosette Screws for 2" - 2 1/8" thick door

Non-Keyed Plates Includes non-keyed passage, fixed handle out/operating handle in, and dummy (uses screws only)

Standard Door Thickness: from 15/8" to 2"	Extended Door Thickness: Over 2" to 2¾"
Standard Components:	Extended Components:
Thumbturn Tailpiece	Long Thumbturn Tailpiece
• 3 ¾" Steel Spindle (half-spindle for fixed handle out/operating handle in)	• 4 ½" Steel Spindle (half-spindle for fixed handle out/operating handle in)
• 2" Rosette Screws	• 2 ½" Rosette Screws
• 1 ½" Rosette Screws for 1 %" thick door	• 2" Rosette Screws for 2" - 2 1/8" thick door

# **CONSTRUCTION KEYING**

- · Lost ball system.
- Last four pin locations drilled for lost ball application.
- Master key pins used for code variability.
- Construction keys and owner keys sent separately.
- Order by indicating "Construction Keyed, House #\_" next to applicable locks.



- Construction devices used on one or more of last four positions.



- Dimples drilled in plug in this position.

#### Charge for Construction Keying - \$3.00 (NET)

• Locks that are both construction keyed and keyed alike in a house group will be charged a total of \$5.00 (NET) per cylinder.

#### Charge for Re-Keying - \$2.00 (NET) per Cylinder

• Locks that are keyed to code or keyed alike in a house group will be charged \$2.00 (NET) per cylinder.

# **Keying to Code**

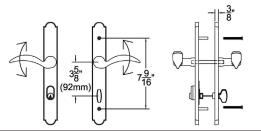
• Order by indicating "Key Code XXXXX" next to applicable locks.

- Order by indicating "Keyed Alike" next to applicable locks if only one keyed alike group is wanted.
- If ordering multiple groups (houses) indicate "Keyed Alike House #\_" next to applicable locks.

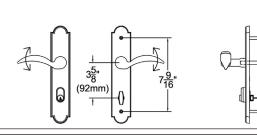
Set includes plates, handles and cylinders (where applicable). Multi Point lock mechanism is not included. Atrium®, G-U®, KML by Andersen®, Andersen®, Marvin Integrity®, Paddock Lockmaster™, Superior®

# **Keyed with American Cylinder** (for Active Door, Schlage® Keyway Standard, Weiser® Keyway Optional, Rekeyable)

Product Codes 1111, 1131, 1151, 1171, 11A1

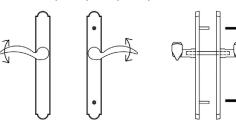


Product Codes 1121, 1141, 1161, 1181, 11B1

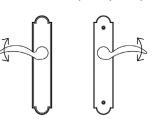


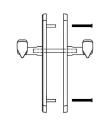
#### Non-Keyed, Passage (for Semi-Active Door)

Product Codes 1112, 1132, 1152, 1172, 11A2



Product Codes 1122, 1142, 1162, 1182, 11B2



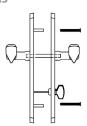


# Non-Keyed, American Style Thumbturn Inside (for Active Door)

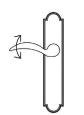
Product Codes 1113, 1133, 1153, 1173, 11A3

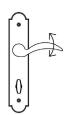


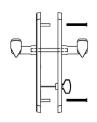




Product Codes 1123, 1143, 1163, 1183, 11B3

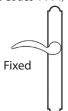


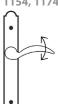


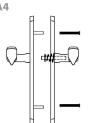


# Non-Keyed, Fixed Handle Outside, Operating Handle Inside (for Semi-Active Door)

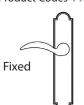
Product Codes 1114, 1134, 1154, 1174, 11A4

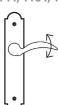


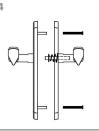




Product Codes 1124, 1144, 1164, 1184, 11B4

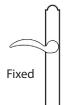


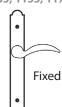


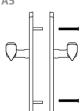


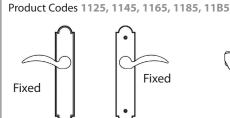
#### **Dummy Pair** (for Non-Active Door)

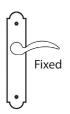
Product Codes 1115, 1135, 1155, 1175, 11A5

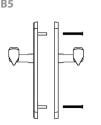







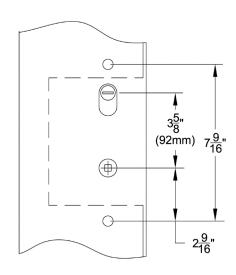






# Door Configuration #2 American Cylinder Above Handle 3 5/8" Center-to-Center





#### Keyed Plates with American Cylinder Includes non-keyed thumbturn inside

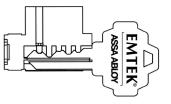
Standard Door Thickness: from 15/8" to 2"	Extended Door Thickness: Over 2" to 2¾"
Standard Components:	Extended Components:
Single Cylinder Tailpiece	• Long Single Cylinder Tailpiece
• 3 ¾" Steel Spindle	• 4 1/2" Steel Spindle
• 2" Rosette Screws	• 2 ½" Rosette Screws
• 1 ½" Rosette Screws for 1 %" thick door	• 2" Rosette Screws for 2" - 2 1/8" thick door

Non-Keyed Plates Includes non-keyed passage, fixed handle out/operating handle in, and dummy (uses screws only)

Standard Door Thickness: from 1%" to 2"	Extended Door Thickness: Over 2" to 2¾"
Standard Components: • Thumbturn Tailpiece • 3 ¾" Steel Spindle (half-spindle for fixed handle out/operating handle in) • 2" Rosette Screws • 1 ½" Rosette Screws for 1 5%" thick door	Extended Components: • Long Thumbturn Tailpiece • 4 ½" Steel Spindle (half-spindle for fixed handle out/operating handle in) • 2 ½" Rosette Screws • 2" Rosette Screws for 2" - 2 %" thick door

# **CONSTRUCTION KEYING**

- Lost ball system.
- Last four pin locations drilled for lost ball application.
- Master key pins used for code variability.
- Construction keys and owner keys sent separately.
- Order by indicating "Construction Keyed, House #\_" next to applicable locks.



- Construction devices used on one or more of last four positions.



- Dimples drilled in plug in this position.

# Charge for Construction Keying - \$3.00 (NET)

• Locks that are both construction keyed and keyed alike in a house group will be charged a total of \$5.00 (NET) per cylinder.

# Charge for Re-Keying - \$2.00 (NET) per Cylinder

• Locks that are keyed to code or keyed alike in a house group will be charged \$2.00 (NET) per cylinder.

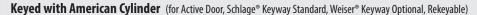
# **Keying to Code**

• Order by indicating "Key Code XXXXX" next to applicable locks.

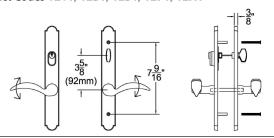
- Order by indicating "Keyed Alike" next to applicable locks if only one keyed alike group is wanted.
- If ordering multiple groups (houses) indicate "Keyed Alike House #\_" next to applicable locks.

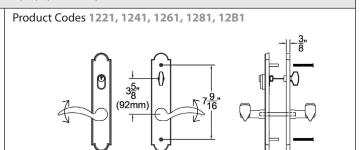
Set includes plates, handles and cylinders (where applicable). Multi Point lock mechanism is not included.

BiltBest®, G-U®, Hurd® (Energy Saver), Andersen®



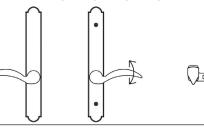
Product Codes 1211, 1231, 1251, 1271, 12A1

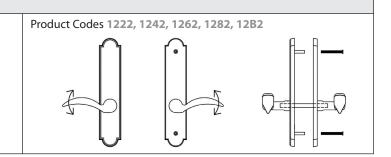




# Non-Keyed, Passage (for Semi-Active Door)


Product Codes 1212, 1232, 1252, 1272, 12A2

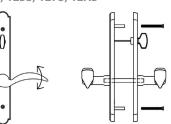


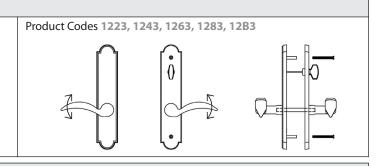


# Non-Keyed, American Style Thumbturn Inside (for Active Door)

Product Codes 1213, 1233, 1253, 1273, 12A3

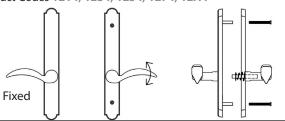


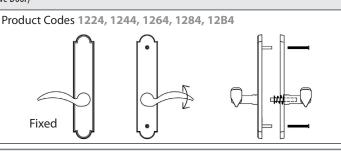




#### Non-Keyed, Fixed Handle Outside, Operating Handle Inside (for Semi-Active Door)

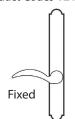
Product Codes 1214, 1234, 1254, 1274, 12A4

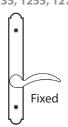


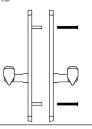


# **Dummy Pair** (for Non-Active Door)

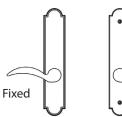
Product Codes 1215, 1235, 1255, 1275, 12A5

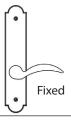


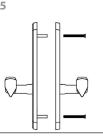







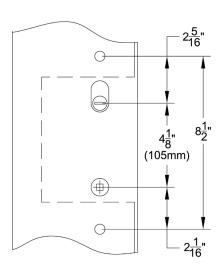






# Door Configuration #3 American Cylinder Above Handle 4 1/8" Center-to-Center





#### Keyed Plates with American Cylinder Includes non-keyed thumbturn inside

#### Standard Door Thickness: from 15/8" to 2"

**Standard Components:** 

- Single Cylinder Tailpiece
- 3 ¾" Steel Spindle
- 2" Rosette Screws
- 1 1/2" Rosette Screws for 1 5/8" thick door

#### Extended Door Thickness: Over 2" to 234"

**Extended Components:** 

- Single Cylinder Tailpiece
- 4 1/2" Steel Spindle
- 2 1/2" Rosette Screws
- 2" Rosette Screws for 2" 2 1/8" thick door

Non-Keyed Plates Includes non-keyed passage, fixed handle out/operating handle in, and dummy (uses screws only)

#### Standard Door Thickness: from 15/8" to 2"

**Standard Components:** 

- Configuration #3 Thumbturn Tailpiece
- 3 ¾" Steel Spindle (half-spindle for fixed handle out/operating handle in)
- 2" Rosette Screws
- 1 1/2" Rosette Screws for 1 5%" thick door

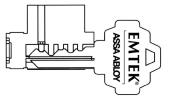
#### Extended Door Thickness: Over 2" to 23/4"

**Extended Components:** 

- Configuration #3 Thumbturn Tailpiece
- 4 1/2" Steel Spindle (half-spindle for fixed handle out/operating handle in)
- 2 1/2" Rosette Screws
- 2" Rosette Screws for 2" 2 1/8" thick door

# CONSTRUCTION KEYING

- · Lost ball system.
- Last four pin locations drilled for lost ball application.
- · Master key pins used for code variability.
- Construction keys and owner keys sent separately.
- Order by indicating "Construction Keyed, House #\_" next to applicable locks.



- Construction devices used on one or more of last four positions.



- Dimples drilled in plug in this position.

#### Charge for Construction Keying - \$3.00 (NET)

• Locks that are both construction keyed and keyed alike in a house group will be charged a total of \$5.00 (NET) per cylinder.

#### Charge for Re-Keying - \$2.00 (NET) per Cylinder

• Locks that are keyed to code or keyed alike in a house group will be charged \$2.00 (NET) per cylinder.

#### **Keying to Code**

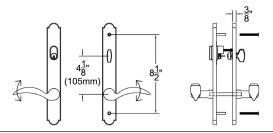
• Order by indicating "Key Code XXXXX" next to applicable locks.

- Order by indicating "Keyed Alike" next to applicable locks if only one keyed alike group is wanted.
- If ordering multiple groups (houses) indicate "**Keyed Alike House** #\_\_" next to applicable locks.

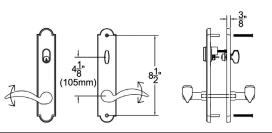
Set includes plates, handles and cylinders (where applicable). Multi Point lock mechanism is not included.

# **Keyed with American Cylinder** (for Active Door, Schlage® Keyway Standard, Weiser® Keyway Optional, Rekeyable)

Product Codes 1311, 1331, 1351, 1371, 13A1

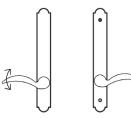


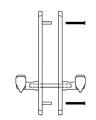
Product Codes 1321, 1341, 1361, 1381, 13B1



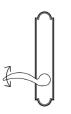
# Non-Keyed, Passage (for Semi-Active Door)

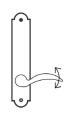
Product Codes 1312, 1332, 1352, 1372, 13A2

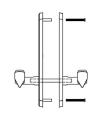




Product Codes 1322, 1342, 1362, 1382, 13B2

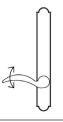


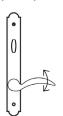


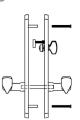


# Non-Keyed, American Style Thumbturn Inside (for Active Door)

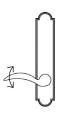
Product Codes 1313, 1333, 1353, 1373, 13A3




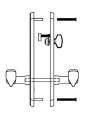




Product Codes 1323, 1343, 1363, 1383, 13B3

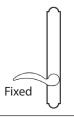


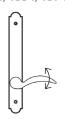


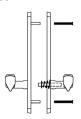


# Non-Keyed, Fixed Handle Outside, Operating Handle Inside (for Semi-Active Door)

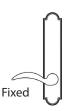
Product Codes 1314, 1334, 1354, 1374, 13A4

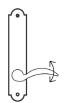


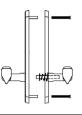




Product Codes 1324, 1344, 1364, 1384, 13B4

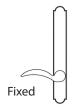


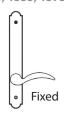


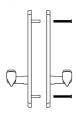


#### **Dummy Pair** (for Non-Active Door)

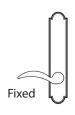
Product Codes 1315, 1335, 1355, 1375, 13A5

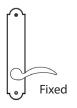


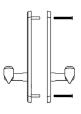




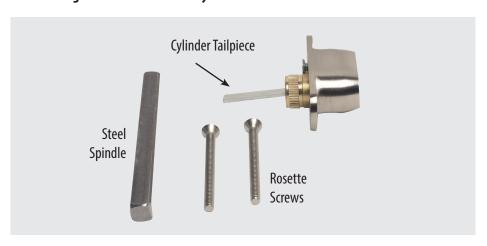
Product Codes 1325, 1345, 1365, 1385, 13B5

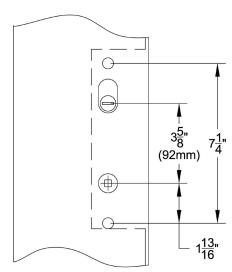






# Door Configuration #4 American Cylinder Above Handle 3 5/8" Center-to-Center





# Keyed Plates with American Cylinder Includes non-keyed thumbturn inside

#### Standard Door Thickness: from 15/8" to 2"

Standard Components:

- Single Cylinder Tailpiece
- 3 ¾" Steel Spindle
- 2" Rosette Screws for 1 5%" 1 34" thick door
- 2 1/2" Rosette Screws for 1 3/4" 2" thick door

#### Extended Door Thickness: Over 2" to 23/4"

**Extended Components:** 

- Long Single Cylinder Tailpiece
- 4 1/2" Steel Spindle
- 2 1/2" Rosette Screws 2" 2 1/4" think door
- 3" Rosette Screws for 2 1/4" 2 3/4" thick door

Non-Keyed Plates Includes non-keyed passage, fixed handle out/operating handle in, and dummy (uses screws only)

#### Standard Door Thickness: from 15%" to 2"

**Standard Components:** 

- Thumbturn Tailpiece
- 3 ¾" Steel Spindle (half-spindle for fixed handle out/operating handle in)
- 2" Rosette Screws for 1 %" 1 ¾" thick door
- 2 1/2" Rosette Screws for 1 3/4" 2" thick door

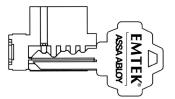
#### Extended Door Thickness: Over 2" to 23/4"

**Extended Components:** 

- Long Thumbturn Tailpiece
- 4 1/2" Steel Spindle (half-spindle for fixed handle out/operating handle in)
- 2 1/2" Rosette Screws 2" 2 1/4" think door
- 3" Rosette Screws for 2 1/4" 2 3/4" thick door

# CONSTRUCTION KEYING

- · Lost ball system.
- · Last four pin locations drilled for lost ball application.
- Master key pins used for code variability.
- · Construction keys and owner keys sent separately.
- Order by indicating "Construction Keyed, House #\_" next to applicable locks.



- Construction devices used on one or more of last four positions.



- Dimples drilled in plug in this position.

#### Charge for Construction Keying - \$3.00 (NET)

• Locks that are both construction keyed and keyed alike in a house group will be charged a total of \$5.00 (NET) per cylinder.

#### Charge for Re-Keying - \$2.00 (NET) per Cylinder

• Locks that are keyed to code or keyed alike in a house group will be charged \$2.00 (NET) per cylinder.

#### **Keying to Code**

• Order by indicating "Key Code XXXXX" next to applicable locks.

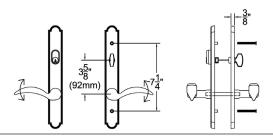
- Order by indicating "Keyed Alike" next to applicable locks if only one keyed alike group is wanted.
- If ordering multiple groups (houses) indicate "Keyed Alike House #\_" next to applicable locks.

Set includes plates, handles and cylinders (where applicable). Multi Point lock mechanism is not included.

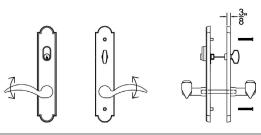
Ashland®, G-U®, Caradco®, JELD-WEN®, Jeldwen® Custom Collection (formerly Pozzi®), Marvin®, PGT®, Premium Collection (formerly Norco®), Weathershield®

#### **Keyed with American Cylinder** (for Active Door, Schlage® Keyway Standard, Weiser® Keyway Optional, Rekeyable)

Product Codes 1411, 1431, 1451, 1471, 14A1

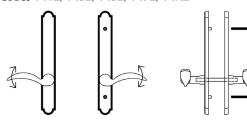


Product Codes 1421, 1441, 1461, 1481, 14B1

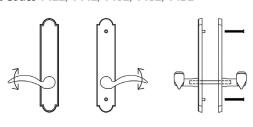


# Non-Keyed, Passage (for Semi-Active Door)

Product Codes 1412, 1432, 1452, 1472, 14A2

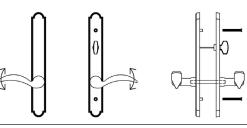


Product Codes 1422, 1442, 1462, 1482, 14B2

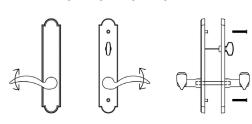


# Non-Keyed, American Style Thumbturn Inside (for Active Door)

Product Codes 1413, 1433, 1453, 1473, 14A3

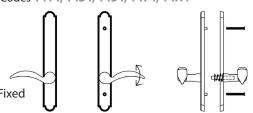


Product Codes 1423, 1443, 1463, 1483, 14B3

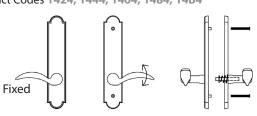


# Non-Keyed, Fixed Handle Outside, Operating Handle Inside (for Semi-Active Door)

Product Codes 1414, 1434, 1454, 1474, 14A4

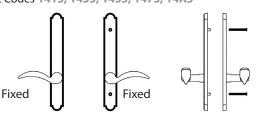


Product Codes 1424, 1444, 1464, 1484, 14B4

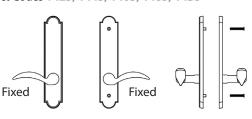


#### **Dummy Pair** (for Non-Active Door)

Product Codes 1415, 1435, 1455, 1475, 14A5



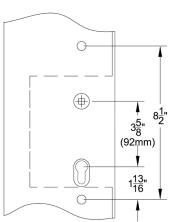
Product Codes 1425, 1445, 1465, 1485, 14B5



# Door Configuration #5 Euro Profile Cylinder Below Handle 3 %" Center-to-Center



# Full Euro Profile Cylinder CY4-ERSGL25 CY4-ERHLF16TT 1.67" 1.98" CY4-ERHLF19TT 3.54" CY4-ERSGL35 CY4-ERHLF21TT 2.15"



# **Keyed Plates with Euro Profile Cylinder**

#### Standard Door Thickness: from 15/8" to 13/4"

**Standard Components:** 

- 2 %6" Euro Profile Cylinder
- 3 ¾" Steel Spindle
- 1 1/2" Rosette Screws

#### Extended Door Thickness: Over 11/8" to 21/2"

**Extended Components:** 

- 3 5/32" Euro Profile Cylinder
- 4 1/2" Steel Spindle
- 2" Rosette Screws

#### Extended Door Thickness: Over 21/2" to 23/4"

**Extended Components:** 

- 3 17/32" Euro Profile Cylinder
- 5" Steel Spindle
- 3" Rosette Screws

#### Non-Keyed Plates with Euro Profile Half Cylinder

#### Standard Door Thickness: from 15/8" to 13/4"

**Standard Components:** 

- 1 21/32" Euro Profile Half-Cylinder
- 3 ¾" Steel Spindle
- 1 1/2" Rosette Screws

#### Extended Door Thickness: Over 11/8" to 21/2"

**Extended Components:** 

- 1 31/32" Euro Profile Half-Cylinder
- 4 1/2" Steel Spindle
- 2" Rosette Screws

#### Extended Door Thickness: Over 21/2" to 23/4"

**Extended Components:** 

- 2 5/32" Euro Profile Half-Cylinder
- 5" Steel Spindle
- 3" Rosette Screws

Non-Keyed Plates Includes non-keyed passage, fixed handle out/operating handle in, and dummy (uses screws only)

# Standard Door Thickness: from 15%" to 2"

**Standard Components:** 

- 3 ¾" Steel Spindle (half-spindle for fixed handle out/operating handle in)
- 2" Rosette Screws
- 1 1/2" Rosette Screws for 1 5%" thick door

#### Extended Door Thickness: Over 2" to 2¾"

**Extended Components:** 

- 4 ½" Steel Spindle (half-spindle for fixed handle out/operating handle in)
- 2 1/2" Rosette Screws
- 2" Rosette Screws for 2" 2 1/8" thick door

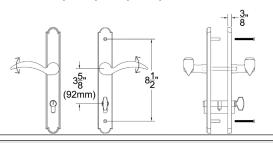
#### Charge for Re-Keying - \$2.00 (NET) per cylinder

- Keving to Code
- Order by indicating "Key Code XXXXX" next to applicable locks
- Keying Alike
- Order by indicating "Keyed Alike" next to applicable locks if only one keyed alike group is wanted
- If ordering multiple groups (houses) indicate "**Keyed Alike House #**" next to applicable locks

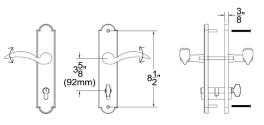
Set includes plates, handles and cylinders (where applicable). Multi Point lock mechanism is not included. Crestline®, Hoppe®, Hurd®, KFV®, Kolbe & Kolbe®, Lincoln®, Loewen®, Paddock Lockmaster™, Peachtree®, Semco®, Sierra Pacific®, Signature®, Simpson®, Therma-Tru®, Vetter®, Willmar®, Windsor®, Weathershield®

# **Keyed with Euro Profile Cylinder** (for Active Door, Schlage® Keyway Standard, Rekeyable)

Product Codes 1511, 1531, 1551, 1571, 15A1

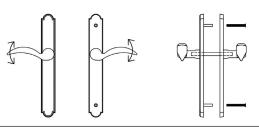




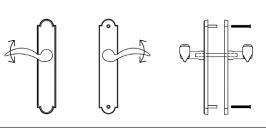


# Non-Keyed, Passage (for Semi-Active Door)

Product Codes 1512, 1532, 1552, 1572, 15A2

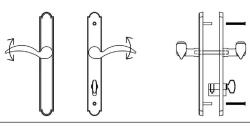


Product Codes 1522, 1542, 1562, 1582, 15B2

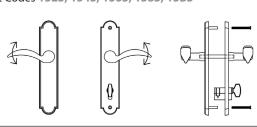


# Non-Keyed, Euro Profile Style Thumbturn Inside (for Active Door)

Product Codes 1513, 1533, 1553, 1573, 15A3

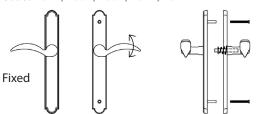


Product Codes 1523, 1543, 1563, 1583, 15B3

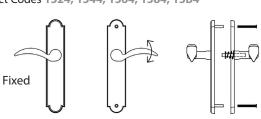


#### Non-Keyed, Fixed Handle Outside, Operating Handle Inside (for Semi-Active Door)

Product Codes 1514, 1534, 1554, 1574, 15A4

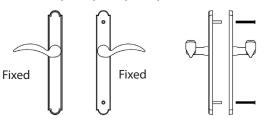


Product Codes 1524, 1544, 1564, 1584, 15B4

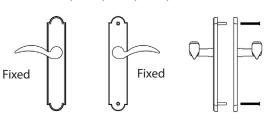


# **Dummy Pair** (for Non-Active Door)


Product Codes 1515, 1535, 1555, 1575, 15A5

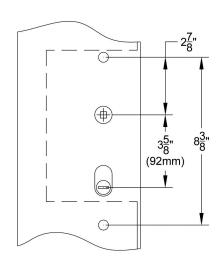


Product Codes 1525, 1545, 1565, 1585, 15B5



# Door Configuration #6 American Cylinder Below Handle 3 5%" Center-to-Center





#### Keyed Plates with American Cylinder Includes non-keyed thumbturn inside

#### Standard Door Thickness: from 15/8" to 2"

**Standard Components:** 

- Single Cylinder Tailpiece
- 3 ¾" Steel Spindle
- 2" Rosette Screws
- 1 1/2" Rosette Screws for 1 5/8" thick door

#### Extended Door Thickness: Over 2" to 23/4"

**Extended Components:** 

- Long Single Cylinder Tailpiece
- 4 1/2" Steel Spindle
- 2 1/2" Rosette Screws
- 2" Rosette Screws for 2" 2 1/8" thick door

Non-Keyed Plates Includes non-keyed passage, fixed handle out/operating handle in, and dummy (uses screws only)

#### Standard Door Thickness: from 15%" to 2"

**Standard Components:** 

- Thumbturn Tailpiece
- 3 ¾" Steel Spindle (half-spindle for fixed handle out/operating handle in)
- 2" Rosette Screws
- 1 1/2" Rosette Screws for 1 5%" thick door

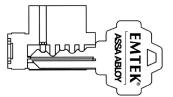
#### Extended Door Thickness: Over 2" to 23/4"

**Extended Components:** 

- Long Thumbturn Tailpiece
- 4 1/2" Steel Spindle (half-spindle for fixed handle out/operating handle in)
- 2 1/2" Rosette Screws
- 2" Rosette Screws for 2" 2 1/8" thick door

# CONSTRUCTION KEYING

- Lost ball system.
- Last four pin locations drilled for lost ball application.
- Master key pins used for code variability.
- Construction keys and owner keys sent separately.
- Order by indicating "Construction Keyed, House #\_" next to applicable locks.



- Construction devices used on one or more of last four positions.



- Dimples drilled in plug in this position.

# Charge for Construction Keying - \$3.00 (NET)

• Locks that are both construction keyed and keyed alike in a house group will be charged a total of \$5.00 (NET) per cylinder.

#### Charge for Re-Keying - \$2.00 (NET) per Cylinder

Locks that are keyed to code or keyed alike in a house group will be charged \$2.00 (NET) per cylinder.

#### **Keying to Code**

• Order by indicating "Key Code XXXXX" next to applicable locks.

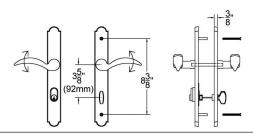
- Order by indicating "Keyed Alike" next to applicable locks if only one keyed alike group is wanted.
- If ordering multiple groups (houses) indicate "Keyed Alike House #\_" next to applicable locks.

Set includes plates, handles and cylinders (where applicable). Multi Point lock mechanism is not included.

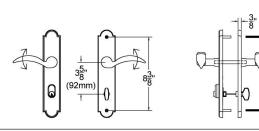
Milgard®, Pella®

# Keyed with American Cylinder (for Active Door, Schlage® Keyway Standard, Weiser® Keyway Optional, Rekeyable)

Product Codes 1611, 1631, 1651, 1671, 16A1

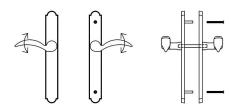


Product Codes 1621, 1641, 1661, 1681, 16B1

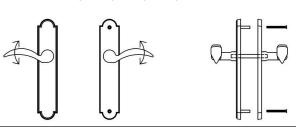


# Non-Keyed, Passage (for Semi-Active Door)

Product Codes 1612, 1632, 1652, 1672, 16A2



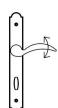
Product Codes 1622, 1642, 1662, 1682, 16B2

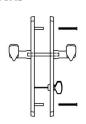


# Non-Keyed, American Style Thumbturn Inside (for Active Door)

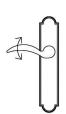
Product Codes 1613, 1633, 1653, 1673, 16A3

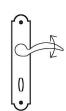


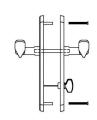




Product Codes 1623, 1643, 1663, 1683, 16B3

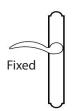


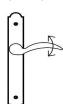


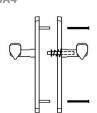


# Non-Keyed, Fixed Handle Outside, Operating Handle Inside (for Semi-Active Door)

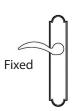
Product Codes 1614, 1634, 1654, 1674, 16A4

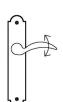


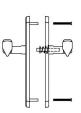




Product Codes 1624, 1644, 1664, 1684, 16B4

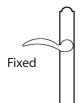


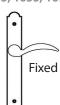


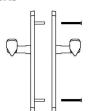


# **Dummy Pair** (for Non-Active Door)

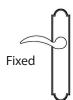
Product Codes 1615, 1635, 1655, 1675, 16A5



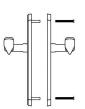




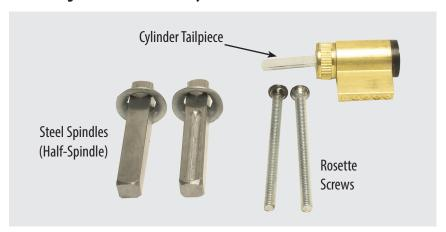
Product Codes 1625, 1645, 1665, 1685, 16B5

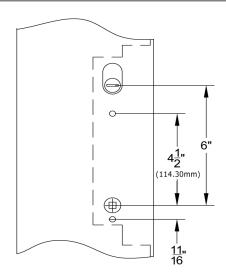






# Door Configuration #7 American Cylinder Above Handle 6" Center-to-Center





# Keyed Plates with American Cylinder Includes non-keyed thumbturn inside

#### Standard Door Thickness: from 15/8" to 2"

**Standard Components:** 

- Single Cylinder Tailpiece
- 2" Steel Spindles (Half-spindle)
- 2" Rosette Screws for 1 5/8" 1 3/4" thick door
- 2 1/2" Rosette Screws for 1 3/4" 2" thick door

#### Extended Door Thickness: Over 2" to 23/4"

**Extended Components:** 

- Long Single Cylinder Tailpiece
- 2" Steel Spindles (Half-spindle)
- 2 ½" Rosette Screws 2" 2 ¼" think door
- 3" Rosette Screws for 2 1/4" 2 3/4" thick door

Non-Keyed Plates Includes non-keyed passage, fixed handle out/operating handle in, & dummy (uses screws only)

#### Standard Door Thickness: from 15%" to 2"

**Standard Components:** 

- Thumbturn Tailpiece
- 2" Steel Spindles (Half-spindle. No spindle for fixed handles)
- 2" Rosette Screws for 1 5%" 1 34" thick door
- 2 1/2" Rosette Screws for 1 3/4" 2" thick door


#### Extended Door Thickness: Over 2" to 23/4"

**Extended Components:** 

- Long Thumbturn Tailpiece
- 2" Steel Spindles (Half-spindle. No spindle for fixed handles)
- 2 1/2" Rosette Screws 2" 2 1/4" think door
- 3" Rosette Screws for 2 1/4" 2 3/4" thick door

# CONSTRUCTION KEYING

- · Lost ball system.
- · Last four pin locations drilled for lost ball application.
- Master key pins used for code variability.
- · Construction keys and owner keys sent separately.
- Order by indicating "Construction Keyed, House #\_" next to applicable locks.



- Construction devices used on one or more of last four positions.



- Dimples drilled in plug in this position.

# Charge for Construction Keying - \$3.00 (NET)

• Locks that are both construction keyed and keyed alike in a house group will be charged a total of \$5.00 (NET) per cylinder.

# Charge for Re-Keying - \$2.00 (NET) per Cylinder

• Locks that are keyed to code or keyed alike in a house group will be charged \$2.00 (NET) per cylinder.

# **Keying to Code**

• Order by indicating "Key Code XXXXX" next to applicable locks.

#### **Keying Alike**

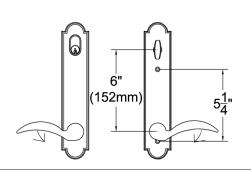
- Order by indicating "Keyed Alike" next to applicable locks if only one keyed alike group is wanted.
- If ordering multiple groups (houses) indicate "Keyed Alike House #\_" next to applicable locks.

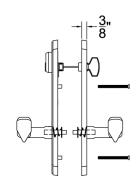
**emtek.com** 800.356.2741 **16** 

Set includes plates, handles and cylinders (where applicable). Multi Point lock mechanism is not included. Trillenium® (formerly W&F Manufacturing)

# **Keyed with American Cylinder** (for Active Door, Schlage® Keyway Standard, Weiser® Keyway Optional, Rekeyable)

Product Codes 1721, 1741,1761, 17B1

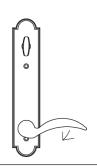


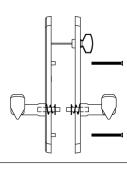


# Non-Keyed, American Style T-Turn Inside (Active Door)

Product Codes 1723, 1743, 1763, 17B3




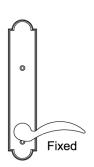


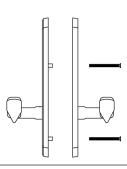


# **Dummy Pair** (for Non-Active Door)

Product Codes 1725, 1745, 1765, 17B5

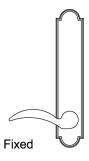


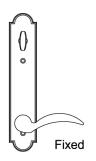


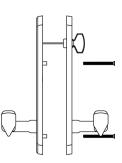


# Non-Keyed, Fixed Handles, American Style T-Turn Inside (for Semi-Active Door)


Product Codes 1726, 1746, 1766, 17B6







# Door Configuration #8 American Cylinder Above Handle 5 1/4" Center to Center

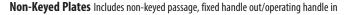


#### Keyed Plates with American Cylinder Includes non-keyed thumbturn inside

#### Standard Door Thickness: 134"

**Standard Components:** 

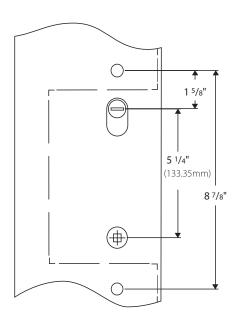
- Single Cylinder Tailpiece
- 3 ¾" Steel Spindle
- 1 1/2" Rosette Screws



#### Standard Door Thickness: 134"

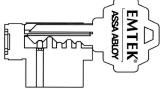
**Standard Components:** 

- Thumbturn Tailpiece
- 3 ¾" Steel Spindle (half-spindle for fixed handle out/operating handle in)
- 1 1/2" Rosette Screws



# **CONSTRUCTION KEYING**

- · Lost ball system.
- Last four pin locations drilled for lost ball application.
- Master key pins used for code variability.
- Construction keys and owner keys sent separately.
- Order by indicating "Construction Keyed, House #\_" next to applicable locks.



or more of last four positions.





Dimples drilled in plug in this position.

# Charge for Construction Keying - \$3.00 (NET)

• Locks that are both construction keyed and keyed alike in a house group will be charged a total of \$5.00 (NET) per cylinder.

# Charge for Re-Keying - \$2.00 (NET) per Cylinder

• Locks that are keyed to code or keyed alike in a house group will be charged \$2.00 (NET) per cylinder.

#### **Keying to Code**

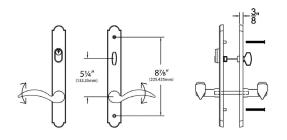
• Order by indicating "Key Code XXXXX" next to applicable locks.

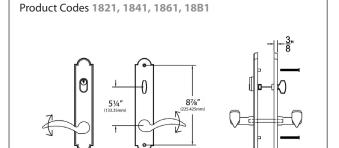
- Order by indicating "Keyed Alike" next to applicable locks if only one keyed alike group is wanted.
- If ordering multiple groups (houses) indicate "Keyed Alike House #\_" next to applicable locks.

Neuma Doors®

# Keyed with American Cylinder (for Active Door, Schlage® Keyway Standard, Weiser® Keyway Optional, Rekeyable)

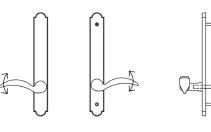
Product Codes 1811, 1831, 1851, 18A1



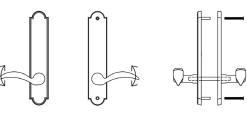


# Non-Keyed, Passage (for Semi-Active Door)

Product Codes 1812, 1832, 1852, 18A2

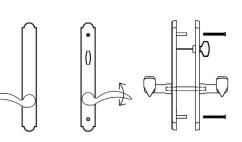




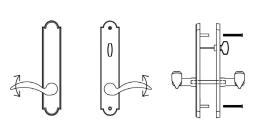


#### Non-Keyed, American Style Thumbturn Inside (for Active Door)

Product Codes 1813, 1833, 1853, 18A3

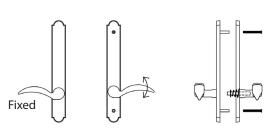


Product Codes 1823, 1843, 1863, 18B3



# Non-Keyed, Fixed Handle Outside, Operating Handle Inside (for Semi-Active Door)

Product Codes 1814, 1834, 1854, 18A4



Product Codes 1824, 1844, 1864, 18B4

